



Bath and North East Somerset, Swindon and Wiltshire Clinical Commissioning Group

# **Covid and planning for the future**


Primary Care Elective Care Adult Community Services Children's Community Services Hospital Discharge All age mental health and wellbeing



Bath and North East Somerset, Swindon and Wiltshire

**Clinical Commissioning Group** 

# Primary Care Work Plan and Priorities 2021-22 -



## **Recovery / restoration of primary care**

- BSW Covid-19 Response Primary Care Offer approved by the CCG last summer based on the principle that we trust primary care to do what it does best and the CCG is committed to providing practices with the flexibility and resources to enable them to deliver the most appropriate care to their patients.
- National Standard Operating Procedures for General Practices has been updated (13.05.21) to support the restoration of GP services in line with roadmap out of lockdown ensuring practices are offering patients:

✓ access to the practice via telephone/online and the reception is also open (adhering to social distancing and IPC guidance);

- ✓ face to face appointments based upon the assessment of clinical need following a discussion between the clinician and the patient;
- ✓ on-line access for a proportion of appointments;
- ✓ a discretionary e-consultation (or equivalent) platform, during core hours Monday-Friday 08:00-18:30:
- ✓ Treating patients consistently regardless of mode of access, and;
- ✓ Providing information about practice's services via the practice website,

# **Recovery / restoration of primary care**

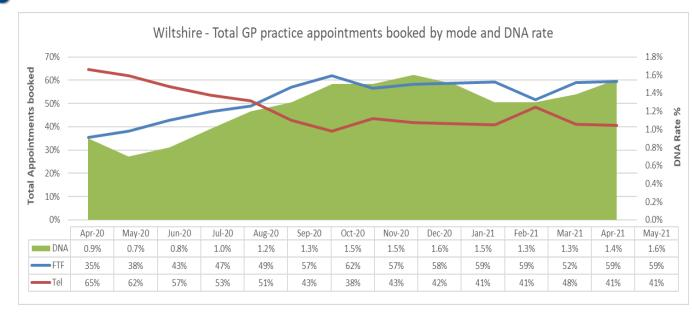
BSW report of appointments in May 2021 shows the total appointments in **Wiltshire** was **222,400** compared to **126,536** in May 2020.

### This is a 76% increase in appointments

BSW report of mode of appointments in **Wiltshire** in May 2021 shows face to face appointments are **59%** of the total appointments compared to **38%** in May 2020.

(note since September 2020 face to face appointments have not dipped below 50%)





### National picture:

https://digital.nhs.uk/data-and-information/publications/statistical/appointments-in-general-practice/march-2021

# **Some key messages from Primary Care**

- Patients are wanting to be seen now need supporting public comms messages to manage public expectations and support them to choose well
- Some anger and frustration about the perception that practices were not "open" during lockdown
- Mental health and anxiety has noticeably increased in all age groups
- The days are constant and busy and the increased accessibility due to the total triage model; no longer sustainable and unable to "do todays work today"
- Catching up on some backlogs e.g. coil implants
- Concern not to miss seeing the patients who really need to be seen within this ie those with cancer
  or urgent problems as it is so busy and constant.
- Supporting patients waiting for surgery e.g. pain control for a patient awaiting a knee replacement
- Less availability of locums to help currently
- Difficult physically housing patients in the waiting rooms if they come in due to social distancing they
  are generally set up to be fairly full and we can't go back to that.
- Managing queries about Covid vaccinations
- Additional time needed to supervising and mentoring other roles across the multi disciplinary team
- Request for more flexibility and help with recruitment not just the specified exact roles which can be funded

### **BSW Vaccination: Summary**

There remains some duplication within the data, where patients exist within multiple cohorts As a result % uptake figures are estimates

\*TPP and EMIS Practice data now included – last updated 22nd June 2021



1,114,001 vaccines delivered in BSW\*

820,581 Total Cohort\*

638,703 Dose 1

475,298 Dose 2

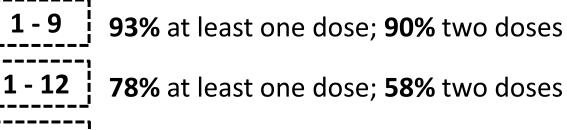


80+

75-79

**3,993** first dose 7 day moving average

**1,668** second dose 7 day moving average



97% at least one dose; 97% two doses

97% at least one dose; 97% two doses

96% at least one dose; 96% two doses 70-74 ¦

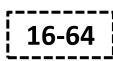
95% at least one dose; 93% two doses 65-69

92% at least one dose; 90% two doses 60-64

55-59

92% at least one dose; 88% two doses

**91%** at least one dose; **83%** two doses 50-54



**90%** at least one dose; **84%** two doses 16-64 with underlying health conditions



83% at least one dose; 23% two doses

66% at least one dose; 14% two doses 30-39

27% at least one dose; 9% two doses 18-29




Bath and North East Somerset, Swindon and Wiltshire

**Clinical Commissioning Group** 

# **Elective Care**

Mark Harris, Director of Commissioning



# **Current position versus 19/20 (normal capacity)**

Activity Type	Capacity v 19/20
First Outpatients	101%
Follow Up Outpatients	90%
Day cases	95%
Inpatients	82%
MRI Scans	92%
CT Scans	115%
Endoscopy	153%

29% of outpatients are being delivered virtually.

GPs are making 1,700 advice and guidance calls a month avoiding admissions and the need for referral to hospital appointments.

Referrals are near normal levels in most areas, with evidence of the "backlog" of referrals now coming forward.

Waiting list size 17% higher than before Covid.

Patients waiting over 52 weeks had increased to 3,892 by March 2021, but has since fallen by 34% to 2,590.

Patients waiting over 52 weeks had increased to 3,892 by March 2021, but has since fallen by 34% to 2,590.

Cancer access times (2 weeks) are at 77% versus the 93% national target, however this is not impacting patients being treated within the 62 day standard.

### Improvement actions taken and planned

All patients are clinically prioritised and this prioritisation is clinically checked frequently for any deterioration of the patient.

- A system wide review of harm was undertaken by quality colleagues and themes will be reviewed at the Elective Care Board.
- Waiting list information is being analysed by age, sex, gender, ethnicity, deprivation and protected characteristics to identify any further action to reduce health inequalities. This information will also be used alongside clinical priority and length of time waiting to inform booking of lists.
- Joint clinical teams have commenced to target capacity gaps at one hospital by using the workforce and facilities of another.
- All independent sector hospitals are working in partnership with the NHS hospitals and taking long wait transfers as priorities for their capacity.
- Additional capacity has been commissioned from Horton, Circle Reading, New Medica to take transfers from NHS hospital lists.
- Additional capacity has been provided in the NHS hospitals using waiting list initiatives and insourcing of workforce from agencies.
- Royal United Hospital Bath has acquired the Circle Bath facility (now called Sulis Hospital) which provides opportunity to increase capacity undertaken on the site.
- An additional MRI scanner has been bid for from NHSE and is due to mobilise in 2021.






Bath and North East Somerset, Swindon and Wiltshire

**Clinical Commissioning Group** 

# **Adult Community Services**

### June 2021



# Adult Community Services (1) Plans for recovery during 21/22

### Wiltshire Health & Care recovery priorities;

- Supporting the NHS COVID vaccination programme
- Focus on Hospital Discharge:-
  - Additional Home First/reablement to meet increased demand (pathway 1)
  - Support the bed review (pathway 2)
  - End of life care pathways
- Supporting the health and wellbeing of staff
- Long Covid-19 Clinics (235 referrals for Wiltshire residents)

# **Adult Community Services (2) - Plans for Improvement**

- Focus on the Ageing well programme -
  - 2 hour Rapid Response implementation
  - Expansion of Virtual MDT clinics in care homes
- Digital technology -
  - SPACE Pulmonary Rehab Course
  - Oviva digital diabetes education
  - Virtual appointments maintained
- Closer integration with Primary Care Networks in local integrated neighbourhood teams as part of the Wiltshire Alliance Programme

## Adult Community Services (3) - Reopening of Minor Injury Units

- Chippenham and Trowbridge closed April 2020
- Reopened July and September with a new operating model 'Think 111'
- The units accept booked appointments via a triage process with 111
- Patient feedback has been positive with a significant reduction in waiting time
- Provision of X-Ray is currently limited
- Opportunities for future development:-
  - Extended X-ray requires RUH support and work is in progress
  - Blood analysis & On the day illness to be picked up in BSW Urgent Care Strategy development

## **Adult Community Services (4) - Challenges/Risks**

- System flow pressures –increased demand in the Home First Pathway impacting on adults health and social care
- Staffing MSK therapists redeployed to boost Home First resources, impacts on waiting times, urgent cases being prioritised
- Acuity of patients on the community hospital wards patients requiring high level of support
- Increased demand for community teams (March 2020-April 2021)
  - 15.6% increase in referrals
  - 15.76 increase in contacts
  - 4.75% increase in patients supported

## **Adult Community Services (5) Social Care**

- Continuing to support discharge pathways
  - Reablement response in addition to meeting social care Reablement needs
  - Consolidation of Discharge to Assess beds to reduce geographical spread
  - Focus on reduction of length of stay
  - Increasing numbers of people requiring Social Work support and completion of Care Act assessment in hospital
- Increased and sustained demand for adult care services with 11% average increase in contacts into Advice and Contact service
- Increasing complexity and acuity within the community






Bath and North East Somerset, Swindon and Wiltshire Clinical Commissioning Group

# **Children's Community Services**

June 2021



# **Children's Community Services (1)**

### Wiltshire Virgin Care recovery priorities;

- The majority of children's community healthcare services are meeting their waiting time targets currently, with the exception of paediatric Audiology
  - Audiology impacted by the pandemic as unable to move to virtual consultation and the nature of assessments is that they must be carried out in rooms with no ventilation
  - A recovery plan is underway and the service is on trajectory to meet its diagnostic waiting times once more in Q2 of this year
- There continue to be long waiting times across BSW for autism assessments in Wiltshire
  - Virgin Care have taken on the BSW waiting list with additional funding to carry out waiting list initiative work in order to bring this down across the whole system. Progress will be closely monitored over the year
- Virgin Care are reporting a significant increase in referrals, as well as an increased level of contacts and queries into the service as a whole
  - The potential impact on waiting time performance for some services is being monitored in order to understand whether this is a short term increase as a result of children coming back into schools after lockdown, or a sustained increase

# **Children's Community Services (2)**

### Wiltshire recovery priorities;

- Children's hospices have continued to provide end of life care as well as admissions for symptom
  management throughout the pandemic, however due to social distancing they have been unable to offer their
  usual levels of respite
  - Children's hospices are now starting to increase respite provision but it is not at the level it was prepandemic, and they are working closely with families affected to understand the impact of this and to provide some emergency respite where it is required. This position will continue to be reviewed






Bath and North East Somerset, Swindon and Wiltshire Clinical Commissioning Group

# Hospital Discharge Policy (HDP) and use of National Funding in Wiltshire

June 2021



# HDP Context (1)

- Hospital discharge policy (HDP) introduced March 2020 and subsequently updated in August 2020
- National funding made available to support the policy from March 2020 (up-dated in August 2020) and currently remains available until end of quarter 2 (September 2021)
- HDP provides a clear operating model for acute, community and social care partners to follow: a discharge to assess model (D2A) with four pathways
  - Pathway 0: simple discharge, no formal input from health or social care needed once home
  - Pathway 1: support to recover at home; able to return home with support from health and/or social care
  - Pathway 2: rehabilitation or short-term care in a 24-hour bed-based setting
  - Pathway 3: require ongoing 24-hour nursing care, often in a bedded setting. Long-term care is likely to be required for these individuals

# What HDP has funded in Wiltshire (2)

All plans have been jointly supported by the Wiltshire Alliance Delivery Group, with approval and monthly oversight provided by the joint LA and CCG Wiltshire Locality Commissioning Committee

- Additional community therapy, social work and nursing staff
- Additional Home First/reablement staff
- Additional Dom care hours (RETAIN)
- Live in care packages
- Additional (D2A/IR) block beds: 135 beds open across Wiltshire
- Spot beds: peaked at 40+ beds

- Designated beds in Care Homes in Q1 2019/20 and Q4 in 2021/22: maximum 25 Beds (now converted back to non-covid-19 capacity)
- 7-day brokerage support and flow hub and discharge coordination staff
- Early supported discharge (stroke)
- Virtual frailty wards in care homes (17 homes across Wiltshire)
- Additional community respiratory services
- Spot packages of care (complex needs & end of Life)

In 2021/22 HDP funding remains in-place in Q1 and Q2 at a value of £4.5 Million

## HDP Strategic highlights (3)

- System shift more care is provided out of hospital with a focus on home
- Evidence of investment realising real change in outcomes and process managing winter and COVID with closed acute beds and high staff absence across all providers
- Building relationships around effective change and improvement enabling future innovation and a new platform for change

### **Future of HDP:**

No clear national position on the continuation of HDP funding after September 2021. Wiltshire ICA have developed a joint 2021/22 funding plan accessing all funding sources to maintain discharge service standards





# All Age Mental Health and Emotional Wellbeing Update

### Wiltshire Health and Wellbeing Board



### Bath & North East Somerset • Swindon • Wiltshire • Working together



# Where are we now ?

- Need to improve early access and referral process make getting support easier for people
- MH referrals are increasing as lockdown has eased
- Increase in emotional wellbeing presentations. Increased anxiety in communities –including parental and family anxiety. Impact of wider determinants of MH such as housing, employment, family breakdown, bereavement
- Increase in acuity across all age and all services hot spots include LD/ASD, CYP particularly eating disorder, psychosis presentations
- National shortage of PICU beds BSW reduction due to urgent safety work. Additional beds commissioned by AWP to mitigate risk
- National shortage of CYP tier four beds NHSE and national work to explore alternatives
- Workforce risks
- Requirement to transform at pace new drivers for change including community MH framework, crisis alternatives and THINK FIRST 111
- Understanding what people, families and staff have thought of the changes

# What have people told us ?



Listening event held to understand views of people, families, carers, supporters and our staff

### Key Messages

- Current offer is inconsistent and one size does not fit all some really great experiences and some not so good
- People miss face to face and human contact if some cant get this they will
  present to hospital or police as they know they will be seen
- People feel its left to them to reach out for help
- People feel organisations are not talking to each other and feel that they can slip through the gaps
- People don't all know about what support is out there particularly around early intervention and prevention
- Staff feel they are being referred people that they cant treat 'I can't fix their finances, find them a job or bring their family back together'
- Better offer requested for people who feel digitally excluded needed
- Staff on journey new ways of working, increased flexibility but having to adjust to working in different ways. Not all assessments can be carried out virtually

### **Working in partnership in Wiltshire**



- Herbert House Wellbeing Beds (formally crisis beds) provided by Rethink provides step up and step down (4 beds in total). Q 4 20/21 302 occupied bed days 95% occupancy over 7 day service. Working in partnership with AWP bed management and intensive teams
- **Riverside Sanctuary** (Place of Calm) Salisbury Alabare. Initially opened a telephone/video line 7 days a week, 3.30-11pm. Now open 6 days per week and are recruiting to enable 7 day opening. Face to face support commencing and Alabare are working closely with Police, Ambulance and NHS111 services to obtain referrals
- New Intensive Outreach support Provided by Rethink providing an enhanced crisis wrap around care model working in partnership with AWP & Alabare. Supporting step-up and step-down within people's own homes/supported living. Service operates 7 days per week, 9am-9pm
- 3<sup>rd</sup> Sector Mental Health Discharge allocation in Wiltshire used to support:
- Intensive Community Connector 12 month pilot working with WCIL to support people identified as requiring additional intensive support who have underlying MH challenges/ providing short term daily support working alongside other MH professionals focusing on prevention to prevent escalation in to crisis
- Digital support (devices) for people to support post discharge period and promoting selfcare and accessible links to professionals – Richmond Fellowship (moving to a Rethink provision)
- Environmental improvements at Herbert House supporting creation of a garden room as additional quiet and therapeutic place for residents

### Working in partnership continued



Additional community MH wellbeing beds

- 2 additional beds to support system pressures from Jan'21- 31<sup>st</sup> March'21. Beds provided by Rethink to support flow from AWP inpatient wards. Capacity enabled for people of No Fixed Abode (NFA)

Crisis Alternatives funding – Rethink outreach in Wiltshire

- non-clinical person centred intensive outreach for 60 individuals across B&NES, Swindon and Wiltshire in Year 1 (2021/22) and Year 2 (2022/23) increasing to 160 in Year 3 (2023/24).

- Intensive Enablement Service (12 month proof of concept) provided by Wiltshire Council in-house services
- Short term support for people with mental health challenges, a learning disability and/or autism. The aim of the service is to provide time limited support to enable people to remain living in their communities and not require inpatient admission, and to support decreasing inpatient length of stay by supporting discharge from hospital. The intention of the team is to also prevent people requiring restrictive packages of care and maximise independence resulting in fewer placement breakdowns. This proof of concept is funded through the Wiltshire BCF
- Challenge map event in July Bringing together children and young people mental health leads in Wiltshire
- Demand and capacity mapping

## What are we doing together ? Co-designing the future



- System response bringing partners and localities together to co-design our response to the national community MH services framework to meet needs of local people and supporting them in their local communities
- £10m new money for BSW over next three years. Vehicle for total redesign and transformation of community MH. Key elements include:

Early and timely access to the right support	No wrong front door	Open access - self-directed, GP, family/carer, or professional 'request' [vs referral]	Move from [often repeated] assessment to intervention and support
A seamless model of care through integrated working across primary, secondary health and social care, and the third sector; through "one team" partnership working along whole community pathway	Support and treat all levels of MH need and wider determinants	Enable development of individual and community resilience	Adopt a strengths-based approach in working with people
Outcomes focused and bespoke pathways of support based on self- directed need and preferences	Deliver revolutionary and people- centric change through self- directed support and intervention	Consistency of support	Cessation of cliff edges – needs led, warm hand overs and proactive follow up

### Bath & North East Somerset • Swindon • Wiltshire • Working together

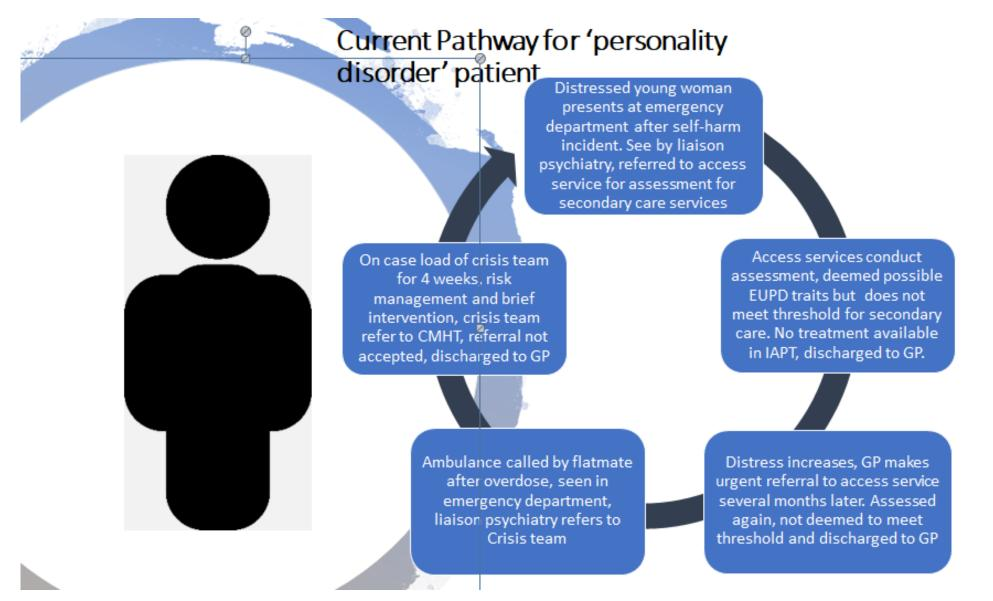
## **Implementing CSF in Wiltshire**



- This is a transformation priority for Wiltshire
- Locality MH/LD/A meeting including partners from across the system co-chaired by Wiltshire Council and the CCG. This will progress the Community Services Framework implementation. Those with an interest in the improved wellbeing for people in Wiltshire are welcome to join. Will consider the role of social care, housing and wider partners to tackle determinants of poor mental health.
- Locality MH/LD/A meeting reports in to Wiltshire ICA
- Our main locality responsibilities are:
  - Coordination of third sector elements
  - Asset mapping
  - Co-production and engagement (first co-production event 17/6/21
  - Any localisation needed (e.g. military population)
  - Locality communications



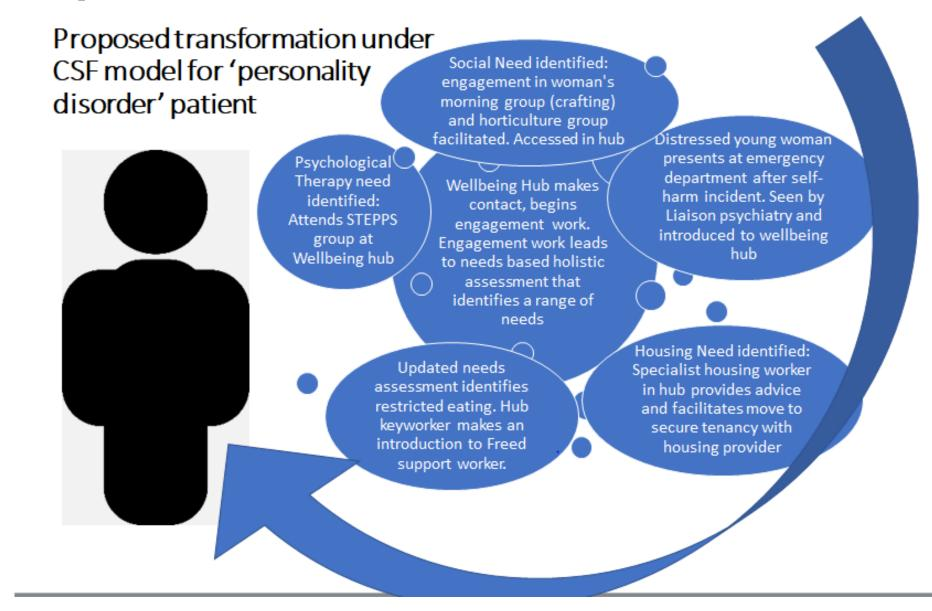
## **People at the heart of transformation**



#### Bath & North East Somerset • Swindon • Wiltshire • Working together



## **People at the heart of transformation**







# **Recommendation**

that the Health and Wellbeing Board endorses the outline approach and considers further written reports at a future meeting on how the approach is delivering the aims of the Joint Health and Wellbeing Strategy.

